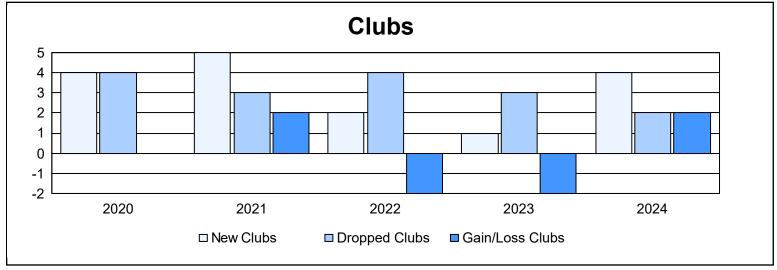
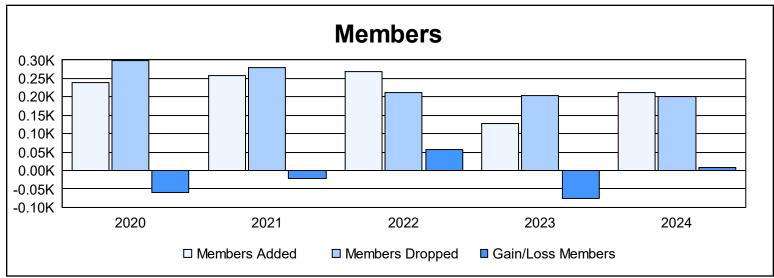
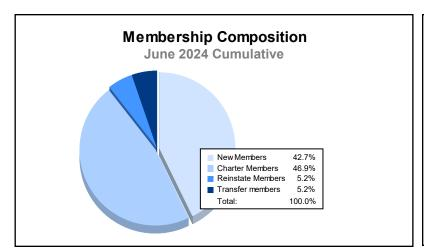
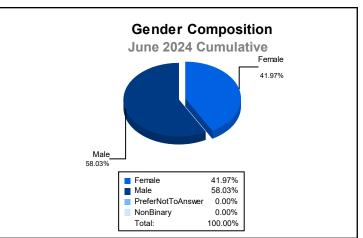
District B 1 As of June 2024 Cumulative

Year	New Clubs	Dropped Clubs	Gain/ Loss Clubs	New Members	Charter Members	Reinstate Members	Transfer Members	Total Member Added	Total Members Dropped	Gain/ Loss Members
2019-2020	4	4	0	77	93	56	12	238	298	-60
2020-2021	5	3	2	107	116	24	10	257	279	-22
2021-2022	2	4	-2	157	82	23	8	270	213	57
2022-2023	1	3	-2	98	23	3	3	127	204	-77
2023-2024	4	2	2	90	99	11	11	211	202	9
Average	3	3	0	106	83	23	9	221	239	-19









MBR0065 Page 2 of 2 9/11/2024 1:36:03PM